

PAF322Hu01

Polyclonal Antibody to Carboxypeptidase E (CPE) Organism Species: *Homo sapiens (Human)* 

Instruction manual

FOR RESEARCH USE ONLY

NOT FOR USE IN CLINICAL DIAGNOSTIC PROCEDURES

12th Edition (Revised in Aug, 2016)

# Cond-Clone Corp.

### [PROPERTIES]

Source: Polyclonal antibody preparation

Host: Rabbit

Purification: Antigen-specific affinity chromatography followed by Protein A affinity

chromatography

Traits: Liquid

Concentration: 0.54mg/ml

**UOM:** 50µl

Cross Reactivity: Mouse;Rat;Porcine

Applications: WB; ICC; IHC-P; IHC-F; ELISA.

#### [<u>IMMUNOGEN</u>]

Immunogen: Recombinant CPE (Ala318~Phe476 (Accession # P16870)) expressed in E.coli

Accession No.: RPF322Hu01

#### [APPLICATIONS]

Western blotting: 0.5-2µg/mL;

Immunohistochemistry: 5-20µg/mL;

Immunocytochemistry: 5-20µg/mL;

Optimal working dilutions must be determined by end user.

#### [FORMULATION]

**Form & Buffer:** Supplied as solution form in 0.01M PBS, pH7.4, containing 0.05% Proclin-300, 50% glycerol.

#### [ STORAGE AND STABILITY ]

Storage: Avoid repeated freeze/thaw cycles.

Store at 4°C for frequent use.


Aliquot and store at -20°C for 24 months.

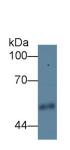
**Stability Test:** The thermal stability is described by the loss rate. The loss rate was determined by accelerated thermal degradation test, that is, incubate the protein at 37°C for 48h, and no

## Cloud-Clone Corp.

obvious degradation and precipitation were observed. The loss rate is less than 5% within the expiration date under appropriate storage condition.

### [IDENTIFICATION]








Figure. Western Blot; Sample: Recombinant CPE, Human. Western Blot; Sample: Human Urine; Western Blot; Sample: Human Urine; Western Blot; Sample: Primary Ab: 3µg/ml Rabbit Anti-Human I CPE Antibody Primary Ab: 3µg/ Second Ab: 0.2µg/mL HRP-Linked CPE Caprine Anti-Rabbit IgG Polyclonal Antibody Caprine Anti-R (Catalog: SAA544Rb19) A (Catalog: SAA544Rb19)

Western Blot; Sample: Rat Cerebrum lysate; Primary Ab: 3µg/ml Rabbit Anti-Human CPE Antibody Second Ab: 0.2µg/mL HRP-Linked Caprine Anti-Rabbit IgG Polyclonal Antibody (Catalog: SAA544Rb19)

## [<u>IMPORTANT NOTE</u>]

The kit is designed for research use only, we will not be responsible for any issue if the kit was used in clinical diagnostic or any other procedures.