

PAA599Mu01

Polyclonal Antibody to Granzyme A (GZMA)

Organism Species: Mus musculus (Mouse)

Instruction manual

FOR RESEARCH USE ONLY NOT FOR USE IN CLINICAL DIAGNOSTIC PROCEDURES

13th Edition (Revised in Aug, 2023)



[PROPERTIES]

Source: Polyclonal antibody preparation

Host: Rabbit

Purification: Antigen-specific affinity chromatography followed by Protein A affinity

chromatography

Traits: Liquid

Concentration: 0.5mg/mL

UOM: 100µl

Cross Reactivity: Rat; Porcine; Rhesus monkey

Applications: WB

[IMMUNOGEN]

Immunogen: Recombinant GZMA (Ile29~Val260) expressed in E.coli

Accession No.: RPA599Mu01

[APPLICATIONS]

Western blotting: 0.01-5µg/mL;

Immunohistochemistry: 5-20µg/mL;

Immunocytochemistry: 5-20µg/mL;

Optimal working dilutions must be determined by end user.

[FORMULATION]

Form & Buffer: Supplied as solution form in 0.01M PBS, pH7.4, containing 0.05% Proclin-300, 50% glycerol.

[STORAGE AND STABILITY]

Storage: Avoid repeated freeze/thaw cycles.

Store at 4°C for frequent use.

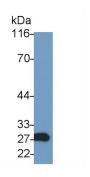
Aliquot and store at -20°C for 24 months.


Stability Test: The thermal stability is described by the loss rate. The loss rate was determined by accelerated thermal degradation test, that is, incubate the protein at 37°C for 48h, and no

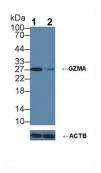
Coud-Clone Corp.

obvious degradation and precipitation were observed. The loss rate is less than 5% within the expiration date under appropriate storage condition.

[IDENTIFICATION]







Knockout Varification:

Western Blot; Sample: Rat Kidney

lysate Primary Ab: 0.8µg/ml Rabbit AntiMouse GZMA Antibody Second Ab:

0.2µg/mL HRP-Linked Caprine AntiRabbit IgG Polyclonal Antibody

(Catalog: SAA544Rb19)

Western Blot; Sample: Lane1: Mouse
Lung lysate; Lane2: Porcine Kidney
lysate
Primary Ab: 1.5µg/ml Rabbit AntiMouse GZMA Antibody
Second Ab: 0.2µg/mL HRP-Linked
Caprine Anti-Rabbit IgG Polyclonal
Antibody
(Catalog: SAA544Rb19)

Lane 1: Wild-type Jurkat cell lysate;
Lane 2: GZMA knockout Jurkat cell
lysate;
Predicted MW: 29kDa
Observed MW: 27kDa
Primary Ab: 5µg/ml Rabbit Anti-Mouse
GZMA Antibody
Second Ab: 0.2µg/mL HRP-Linked
Caprine Anti-Rabbit IgG Polyclonal
Antibody
(Catalog: SAA544Rb19)

[IMPORTANT NOTE]

The kit is designed for research use only, we will not be responsible for any issue if the kit was used in clinical diagnostic or any other procedures.